



AES WITH AN EXTEMPORANEOUSLY GENERATEDKEY USING A REVERSIBLE LFSR

PASALAPUDI UPENDRA¹, EGGADA ATCHARAO² Dr. E. SARVA RAMESWARUDU ³

¹PG Scholar, Department of ES & VLSI, KAKINADA INSTITUTE OF TECHNOLOGY AND SCIENCE, DIVILI, A.P, India.

² Assistant Professor, Department of ECE, KAKINADA INSTITUTE OF TECHNOLOGY AND SCIENCE, DIVILI, A.P., India.

³ Associate Professor & Principal, Department of ECE, KAKINADA INSTITUTE OF TECHNOLOGY AND SCIENCE, DIVILI, A.P., India.

Abstract:- Advanced Encryption Standard (AES) is an algorithm, which is used to protect data, which uses cipher key in order to protect the data block. However, this is vulnerable to Differential Power Attack (DPA). In order to protect AES from DPA attack we can use masked AES technique, which is implemented in this paper. In first order masked AES we are removing the correlation between intermediate result and the secret key. One of the main drawbacks of this method is large area consumption. We can alleviate this problem by introducing randomness in to it by using LFSR. The comparison between both the architectures are made on the basis of the power rating estimated using Xilinx ISE tool.

Keywords: Advanced Encryption Standard (AES), Differential Power Analysis (DPA), Masking.

I. INTRODUCTION

One of the relatively recent and very powerful form of attack against

cryptographic devices are physical attacks. Physical attacks are mainly side channel attacks, which exploits the side channel information mainly time, power consumption and electromagnetic emission. When the attack is based on the power consumption, it is mainly called Power Analysis Attack. It is very powerful which does not require the detailed knowledge of implementation of the device. Differential Power Analysis has become a major threat to crypto chips since it can effectively extract the secret key. There are several methods to resist the DPA attack, but most of the techniques require large hardware and time consuming. DPA attack can extract the secret key using the power consumption information.

In order to prevent the attack of AES against DPA attack we can use the method of randomness, which randomizes all the intermediate results that occur during the computation of the algorithm. This can be done by adding random values to the

Volume IX Issue I JANUARY 2024 www.zkginternational.com

intermediate results and this is often called masking. In this paper we are dealing with the order masked AES disadvantageous and further improvement that could be made in this masking. We must remove the correlation between the intermediate value and the secret key in order to resist the DPA attack. One of the disadvantages of the masked AES is the area required. It is more complicated due to the extra area required to perform the masking functions. In masking functions, the intermediate value is concealed by XOR with mask which is random value.

It has been proposed that the first order masked AES has been successfully attacked by higher order attacks. They can successfully retrieve the private key using second order DPA attack. Refined DPA attack can secretly retrieve the secret key. Masking is a common method used to prevent differential power analysis (DPA) attack. However, first- order masking cannot prevent higher-order DPA attacks.

Higher-order masking should be implemented. Hardware accelerator based higher-order masking has performance higher, but it uses large area. General purpose processor (GPP) based higher-order masking is efficient in area, but it is not able to meet performance requirements.

II. LITERATURE SURVEY

The literature survey focuses its attention towards AES, to utilize under low power consumption, security enhancement, better performance and greater efficiency. Karri,

Wu, K., Mishra, and Kim, (2002) found Error Detection Schemes for Fault-Based Side-Channel Cryptography Block Ciphers which are symmetric in nature. They presented algorithm level, round level, and operation level CED (Concurrent Error Detection) architectures for block ciphers which are symmetric in nature. The algorithm was independent in nature and can be applied to almost any block cipher which are symmetric. The proposed scheme presents moderate area overhead and interconnects to produce permanent as well as transient fault tolerance. This technology assumes that the key RAM, comparator, or both encryption and decryption modules simultaneously are not under attack or faulty

The implementation capability in VLSI environment is also studied and analyzed in depth. Farhadian. A and Aref.M.R (2009) presented good method for simplifying and approximating the s-boxes based on power functions. This paper deals with cipher algorithms, power functions over finite fields and special inversion functions have a good role in the S-box design structure. A new systematic effective method is introduced to crypt analyze such S-boxes. This method is very simple and does not need any attempt and can be considered as a quick criterion to find some simple calculations. Using this new method, approximations can be obtained advanced encryption standard (AES) like Sboxes, such as AES. Finally as application of this method, a simple linear

approximation for AES S-box is introduced Akashi Satoh, Sumio Morioka, and Seiji Munetoh (2011) introduced a Compact Rijndael Hardware Architecture with S-Box Optimization. Data paths are encrypted and decrypted and all arithmetic components are used again. A very small size of 5.4 K gates is resulted for a 128-bit key Rijndael circuit using a 0.11-µm CMOS standard. To reduce the hard- ware size, the order of the arithmetic functions were changed, and the encryption-decryption data paths are very well combined with respect to cell library. Logic optimization techniques were applied to the arithmetic components, and gate counts were reduced.

Ashkan Masoomi and Roozbeh (2012) presented a new approach for detecting and solving errors in satellite communications using Hamming Error Correcting Code . A premium model to detect and resolve Single Event Upsets in on-board implementations of the AES algorithm was depend on hamming error correcting code. Single Even Upset (SEU) faults occur in the on-board during encryption because of radiation. Some of the AES modes like ECB, CBC, OFB, CFB and CTR performances have been verified. From CTR mode recommended as the good choice for satellites

Ramesh Babu, George and Kiransinh (2012) presented a Securing Distributed Systems Using Symmetric Key Cryptography . It was used to find the privilege of Symmetric Key Cryptography

for Security in Distributed Systems. The key cryptographic algorithms DES and AES were used commonly. The DES and AES algorithms were evaluated on the measures such as size of the key, size of the block, number of iterations etc. From the review of the literatures of various implementations and analysis of AES and DES, it can be concluded that AES algorithm has supreme qualities over the DES algorithm in many areas.

III. ARCHITECTURE FOR FIRST ORDER MASKED AES

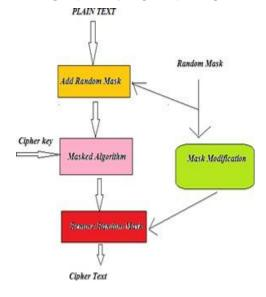


Figure 1: Architecture of First order masked AES

For removing the DPA attacks, we need to destroy the correlation between intermediate results and the secret key. The masked AES is more difficult due to extra area required to do the masking functions. In the masked implementation, the

intermediate value is covered by exclusiveoring (XOR) it with the random mask m. In the round function of the AES design, linear transformations are Shift Rows, Columns, and Add Round Key. while Sub Bytes is the only nonlinear transformation. defined Linear_Op is as the transformation, therefore, masking Linear_Op with m is shown as follows $Linear_Op(x xor m) = Linear_op(x) xor$ Oper (m)

The SubBytes which is non linear operation is defined as S- box, which should have the following character

S - box(x xor m) not equal to S - box(x) xor S - box(m)

The new S-box denoted as S - box' recomputed as follows S - box' (x xor m) = S - box(x) xor m'

m' and m are the output and input masks bytes of the Subbytes. It holds

m' = S - box(m)



Figure 2: Simulation result of First order Masked AES

Generally, it needs 6 byte random values to mask a 128- bit AES. This masking method is known as first-order asking. It

might be broken by higher-order DPA attacks.

Masked AES was simulated in MODELSIM SE 6.3f

Fig 2 shows the simulated ouput first order masked AES. The simulation results of **AES** steps including Add round key, Matrix Multiplication, Shift row and substitution all are shown together. The power and area of the existing masked AES is calculated. . This can be calculated by Simulating in Xilinx ISE 8.1i. Design Summary of first order masked AES is shown below:

Total equivalent gate count for design: 20,230

Logic Distribution:

Number of occupied Slices: 1,217 out of 6,912 17%

Number of Slices containing only related logic: 1217 out of 1217 100%

Number of Slices containing unrelated logic: 0 out of 1217 0%

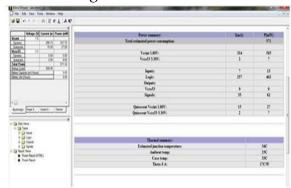


Figure 3: Power rating of First Order
Masked AES

Fig 3 shows the power analysis in the case first order masked AES. The power rating has been estimated using Xilinx ISE 8.1 and the total estimated power consumption was found to be 571mw. The major drawback here in the existing method that is first order masked AES, we need 128 bit XOR gates so the total number of gates become more than 10,000 nearly 20,000.

IV. ARCHITECTURE OF MODIFIED AES

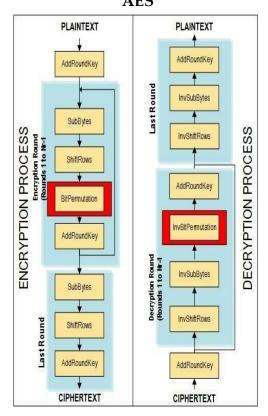


Figure 4: Architecture of Modified AES

Instead of using this XOR gate we will go for new method of randomness using LFSR ie Linear Feedback Shift Register. n. Linear feedback shift registers (LFSRs) economical, fast, provide an efficient method for generating a wide variety of pseudorandom sequences. A different architecture that incorporates a true random number generator is proposed not only to counteract the DPA attack but also we can generate a true sequence which is random. With the proposed architecture, the AES engines security level can be further enhanced while the area overhead can be also reduced. The DPA attack correlation between the leaked power information can be calculated using the statistical analysis and the predicted power consumption. Noises can be removed by statistical analysis and therefore, the DPA attack can still be successfully do even in environment .The secret key of a cryptographic circuit can be is closed from the correlation index of analysis result.

V. CONCLUSION

The performance of DPA resistant AES is improved by using first order masked AES. The problem with the masked AES is the number of gates used is nearly 20,000 which is fairly large and thus increasing the area . The power consumption is also fairly large. The number of XOR gates used in masked AES is numerous .since the XOR gates have only

two inputs, here in masked AES we are using 128 bits XOR gates. Thus the number of gates is large. In order to remove this difficulty we adopt a new method, we introduced randomness in to the AES engines by introducing LFSR's. The 128 bit key word is divided into 16 8-bit sub keys by using LFSR's. Thus the randomness is introduced in to the key. From here the 8-bit sub keys are grouped to form 16 bit and given to FIBONACCI LFSR and GALOIS LFSR in order to increase the randomness. Thus the key is shuffled properly. Since the number of gates is drastically reduced here there is sufficient improvement in reducing the area. The total number of gate used here is nearly 10,000 instead of 20,000 earlier and the power consumption drastically reduced which is proven by the simulation results.

REFERENCES

[1]S. Tillich and J. Großschädl, "Power analysis resistant AES implementation with instruction set extensions," in CHES. NewYork:Springer, 2014, vol. 4727, LNCS, pp. 303–319

[2]Y.Wang and Y. Ha, "FPGA-based 40.9-gbits/s masked AES with area optimization for storage area network," IEEE Trans. Circuit Syst. II, vol. 60, no. 1, pp. 36–40, Jan. 2013.

[3]M. M. Mbaye, N. Bélanger, Y. Savaria, and S. Pierre, "Loop acceleration exploration for ASIP architecture," IEEE Trans. Very Large Scale (VLSI) Syst., vol. 20, no. 4, pp. 684–696, Mar. 2012

[4]T. Güneysu, "Utilizing hard cores of modern FPGA devices for high performance cryptography," J. Cryptograph. Eng., vol. 1, no. 1, pp. 37–55, Apr. 2011.

[5]D. A. Osvik, J. W. Bos, D. Stefan, and D. Canright, "Fast software AES encryption," in FSE 2010. NewYork: Springer, 2010, vol. 6147, LNCS, pp. 75–93

[6]M. Rivain and E. Prouff, "Provably secure higher-order masking of AES," in CHES. New York: Springer, 2010, vol. 6225, LNCS, pp. 413–427

Author's Profile:

PASALAPUDI UPENDRA received B.Tech from JNTU Kakinada. Now he is Pursuing M. Tech in the Department of ES & VLSI, KAKINADA INSTITUTE OF TECHNOLOGY AND SCIENCE, DIVILI, A.P, India.

EGGADA ATCHARAO completed M. Tech. Currently he is working as Assistant Professor in the Department of ECE, KAKINADA INSTITUTE OF TECHNOLOGY AND SCIENCE, DIVILI, A.P, India.

Dr. E. SARVA RAMESWARUDU completed Ph. D. Currently he is working as Associate Professor and Principal for KAKINADA INSTITUTE OF TECHNOLOGY AND SCIENCE, DIVILI, A.P, India.